

Plan 3494 • 3,494 square feet



ELEVATION A



ELEVATION B



ELEVATION C





Refer to Sales Counselor and review actual blueprint. Rev. 03/19/19



Plan 3494 * 3,494 square feet



ELEVATION D



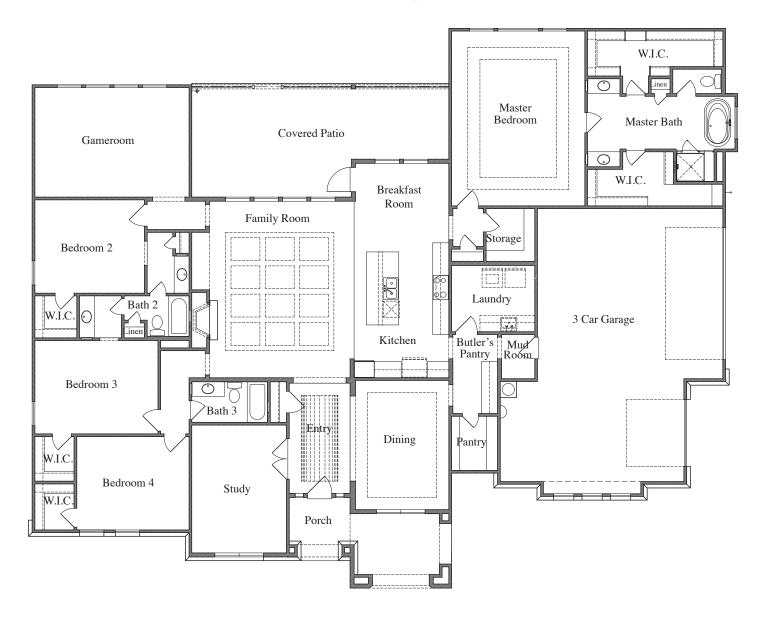
ELEVATION E







Plan 3494 • 3,494 square feet

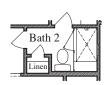




Plan 3494 • Options



Double Doors at Front Porch




Mudset Shower with Seat & Niche at Bath 2



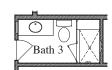
Cabinet at Mud Room



Sink & Cabinets at Laundry



Powder at Storage



Mudset Shower with Seat & Niche at Bath 3



Door at Master Bedroom



at Game Room



Large Mudset Shower with Seat & Niche at Master Bath



Drop-In Tub with Large Mudset Shower with Seat & Niche at Master Bath



